



# **JAMES STEWART**

McMASTER UNIVERSITY
AND
UNIVERSITY OF TORONTO



This is an electronic version of the print textbook. Due to electronic rights restrictions, some third party content may be suppressed. Editorial review has deemed that any suppressed content does not materially affect the overall learning experience. The publisher reserves the right to remove content from this title at any time if subsequent rights restrictions require it. For valuable information on pricing, previous editions, changes to current editions, and alternate formats, please visit <a href="www.cengage.com/highered">www.cengage.com/highered</a> to search by ISBN#, author, title, or keyword for materials in your areas of interest.

Important Notice: Media content referenced within the product description or the product text may not be available in the eBook version.



#### Calculus, Eighth Edition

James Stewart

Product Manager: Neha Taleja

Senior Content Developer: Stacy Green

Associate Content Developer: Samantha Lugtu

Product Assistant: Stephanie Kreuz Media Developer: Lynh Pham Marketing Manager: Ryan Ahern

Content Project Manager: Cheryll Linthicum

Art Director: Vernon Boes

Manufacturing Planner: Becky Cross Production Service: TECHarts

Photo and Text Researcher: Lumina Datamatics

Copy Editor: Kathi Townes, TECHarts

Illustrator: TECHarts

Text Designer: Diane Beasley

Cover Designer: Irene Morris, Morris Design Compositor: Stephanie Kuhns, Kristina Elliott,

and Kira Abdallah, TECHarts

Cover Image: elisanth/123RF; tharrison/Getty Images

© 2016, 2012 Cengage Learning

WCN: 02-200-203

ALL RIGHTS RESERVED. No part of this work covered by the copyright herein may be reproduced, transmitted, stored, or used in any form or by any means graphic, electronic, or mechanical, including but not limited to photocopying, recording, scanning, digitizing, taping, Web distribution, information networks, or information storage and retrieval systems, except as permitted under Section 107 or 108 of the 1976 United States Copyright Act, without the prior written permission of the publisher.

For product information and technology assistance, contact us at Cengage Learning Customer & Sales Support, 1-800-354-9706.

For permission to use material from this text or product, submit all requests online at www.cengage.com/permissions.

Further permissions questions can be e-mailed to permissionrequest@cengage.com.

Library of Congress Control Number: 2015937035

Student Edition:

ISBN: 978-1-285-74062-1

Loose-leaf Edition:

ISBN: 978-1-305-27176-0

#### **Cengage Learning**

20 Channel Center Street Boston, MA 02210 USA

Cengage Learning is a leading provider of customized learning solutions with employees residing in nearly 40 different countries and sales in more than 125 countries around the world. Find your local representative at www.cengage.com.

Cengage Learning products are represented in Canada by Nelson Education, Ltd.

To learn more about Cengage Learning Solutions, visit **www.cengage.com**. Purchase any of our products at your local college store or at our preferred online store **www.cengagebrain.com**.

Windows is a registered trademark of the Microsoft Corporation and used herein under license.

Macintosh is a registered trademark of Apple Computer, Inc. Used herein under license.

Maple is a registered trademark of Waterloo Maple, Inc. Mathematica is a registered trademark of Wolfram Research, Inc. Tools for Enriching Calculus is a trademark used herein under license. K08T15

Printed in the United States of America Print Number: 03 Print Year: 2015

# **Contents**

PREFACE xi

TO THE STUDENT xxiii

CALCULATORS, COMPUTERS, AND OTHER GRAPHING DEVICES xxiv

DIAGNOSTIC TESTS xxvi

### A Preview of Calculus 1

1 Functions and Limits

9



- **1.1** Four Ways to Represent a Function 10
- **1.2** Mathematical Models: A Catalog of Essential Functions 23
- **1.3** New Functions from Old Functions 36
- **1.4** The Tangent and Velocity Problems 45
- **1.5** The Limit of a Function 50
- **1.6** Calculating Limits Using the Limit Laws 62
- **1.7** The Precise Definition of a Limit 72
- **1.8** Continuity 82

Review 94

**Principles of Problem Solving 98** 

## 2 Derivatives

105



- **2.1** Derivatives and Rates of Change 106
  - Writing Project Early Methods for Finding Tangents 117
- **2.2** The Derivative as a Function 117
- **2.3** Differentiation Formulas 130
  - Applied Project Building a Better Roller Coaster 144
- **2.4** Derivatives of Trigonometric Functions 144
- **2.5** The Chain Rule 152
  - Applied Project Where Should a Pilot Start Descent? 161
- **2.6** Implicit Differentiation 161

Laboratory Project • Families of Implicit Curves 168

2.7 2.8 2.9	Rates of Change in the Natural and Social Sciences 169 Related Rates 181 Linear Approximations and Differentials 188 Laboratory Project • Taylor Polynomials 194 Review 195 Dlems Plus 200	
<b>3</b> Ap	plications of Differentiation	203
3.1 3.2 3.3 3.4 3.5 3.6 3.7  3.8 3.9	Maximum and Minimum Values 204  Applied Project • The Calculus of Rainbows 213  The Mean Value Theorem 215  How Derivatives Affect the Shape of a Graph 221  Limits at Infinity; Horizontal Asymptotes 231  Summary of Curve Sketching 244  Graphing with Calculus and Calculators 251  Optimization Problems 258  Applied Project • The Shape of a Can 270  Applied Project • Planes and Birds: Minimizing Energy 271  Newton's Method 272  Antiderivatives 278  Review 285  Dlems Plus 289	
4 Int	egrals	293
4.1 4.2 4.3 4.4 4.5	Areas and Distances 294 The Definite Integral 306 Discovery Project • Area Functions 319 The Fundamental Theorem of Calculus 320 Indefinite Integrals and the Net Change Theorem 330 Writing Project • Newton, Leibniz, and the Invention of Calculus 339 The Substitution Rule 340 Review 348 Dlems Plus 352	

# 5 Applications of Integration





**5.1** Areas Between Curves 356
Applied Project • The Gini Index 364

- **5.2** Volumes 366
- **5.3** Volumes by Cylindrical Shells 377
- **5.4** Work 383
- Average Value of a Function 389
   Applied Project Calculus and Baseball 392
   Review 393

**Problems Plus 395** 

### 6 Inverse Functions:

399

Exponential, Logarithmic, and Inverse Trigonometric Functions



**6.1** Inverse Functions 400

Instructors may cover either Sections 6.2–6.4 or Sections 6.2\*–6.4\*. See the Preface.

- **6.2** Exponential Functions and Their Derivatives 408
- **6.3** Logarithmic Functions 421
- **6.4** Derivatives of Logarithmic Functions 428
- **6.2\*** The Natural Logarithmic Function 438
- **6.3\*** The Natural Exponential Function 447
- **6.4\*** General Logarithmic and Exponential Functions 455
- **6.5** Exponential Growth and Decay 466

Applied Project • Controlling Red Blood Cell Loss During Surgery 473

- **6.6** Inverse Trigonometric Functions 474

  Applied Project Where to Sit at the Movies 483
- **6.7** Hyperbolic Functions 484
- **6.8** Indeterminate Forms and l'Hospital's Rule 491

Writing Project • The Origins of l'Hospital's Rule 503

Review 503

**Problems Plus 508** 

7	Tec	hniques of Integration	511
	7.1 7.2 7.3 7.4 7.5 7.6 7.7 7.8	Integration by Parts 512 Trigonometric Integrals 519 Trigonometric Substitution 526 Integration of Rational Functions by Partial Fractions 533 Strategy for Integration 543 Integration Using Tables and Computer Algebra Systems 548 Discovery Project • Patterns in Integrals 553 Approximate Integration 554 Improper Integrals 567 Review 577 Iems Plus 580	
	F	the an Assault and the second to a	503
8	Fur	ther Applications of Integration	583
The state of the s	8.1	Arc Length 584 Discovery Project • Arc Length Contest 590	
	8.2	Area of a Surface of Revolution 591  Discovery Project • Rotating on a Slant 597	
	8.3	Applications to Physics and Engineering 598  Discovery Project • Complementary Coffee Cups 608	
	8.4	Applications to Economics and Biology 609	
A Dies Lieu	8.5	Probability 613	
		Review 621	
	Prob	lems Plus 623	
9	Diff	ferential Equations	625
8	9.1	Modeling with Differential Equations 626	
	9.2	Direction Fields and Euler's Method 631	
	9.3	Separable Equations 639  Applied Project • How Fast Does a Tank Drain? 648  Applied Project • Which is Factor Going Up or Coming Down? 640	
	9.4	Applied Project • Which Is Faster, Going Up or Coming Down? 649  Models for Population Growth 650	
	9.5	Linear Equations 660	

9.6	Predator-Prey Systems	667
	Review 674	
Proble	ems Plus 677	

# 10 Parametric Equations and Polar Coordinates

679



10.1 Curves Defined by Parametric Equations 680Laboratory Project • Running Circles Around Circles 688

**10.2** Calculus with Parametric Curves 689

Laboratory Project • Bézier Curves 697

**10.3** Polar Coordinates 698

Laboratory Project • Families of Polar Curves 708

**10.4** Areas and Lengths in Polar Coordinates 709

**10.5** Conic Sections 714

**10.6** Conic Sections in Polar Coordinates 722
Review 729

**Problems Plus 732** 

# 11 Infinite Sequences and Series

733



**11.1** Sequences 734

Laboratory Project • Logistic Sequences 747

**11.2** Series 747

**11.3** The Integral Test and Estimates of Sums 759

**11.4** The Comparison Tests 767

**11.5** Alternating Series 772

**11.6** Absolute Convergence and the Ratio and Root Tests 777

**11.7** Strategy for Testing Series 784

**11.8** Power Series 786

**11.9** Representations of Functions as Power Series 792

**11.10** Taylor and Maclaurin Series 799

Laboratory Project • An Elusive Limit 813

Writing Project • How Newton Discovered the Binomial Series 813

**11.11** Applications of Taylor Polynomials 814

Applied Project • Radiation from the Stars 823

Review 824

**Problems Plus 827** 

12	Vec	tors and the Geometry of Space	831
	12.1	Three-Dimensional Coordinate Systems 832	
	12.2	Vectors 838	
	12.3	The Dot Product 847	
	12.4	The Cross Product 854	
		Discovery Project • The Geometry of a Tetrahedron 863	
	12.5	Equations of Lines and Planes 863	
		Laboratory Project • Putting 3D in Perspective 873	
	12.6	Cylinders and Quadric Surfaces 874	
	.2.0	Review 881	
	B 11		
	Proble	ems Plus 884	
13	Vec	tor Functions	887
	13.1	Vector Functions and Space Curves 888	
	13.2	Derivatives and Integrals of Vector Functions 895	
	13.3	Arc Length and Curvature 901	
	13.4	Motion in Space: Velocity and Acceleration 910	
All services	13.4	Applied Project • Kepler's Laws 920	
The state of the s		Review 921	
	Proble	ems Plus 924	
14	Part	ial Derivatives	927
	14.1	Functions of Several Variables 928	
	14.2	Limits and Continuity 943	
	14.3	Partial Derivatives 951	
	14.4	Tangent Planes and Linear Approximations 967	
	17.7	Applied Project • The Speedo LZR Racer 976	
**	14.5	The Chain Rule 977	
	14.6	Directional Derivatives and the Gradient Vector 986	
	14.7	Maximum and Minimum Values 999	
	1-7./	Applied Project • Designing a Dumpster 1010	
		Discovery Project • Quadratic Approximations and Critical Points 1010	
		Discovery Project - Quadratic Approximations and Critical Folitis 1010	

**14.8** Lagrange Multipliers 1011

Applied Project • Rocket Science 1019

Applied Project • Hydro-Turbine Optimization 1020

Review 1021

**Problems Plus 1025** 

# 15 Multiple Integrals

1027



- **15.1** Double Integrals over Rectangles 1028
- **15.2** Double Integrals over General Regions 1041
- **15.3** Double Integrals in Polar Coordinates 1050
- **15.4** Applications of Double Integrals 1056
- **15.5** Surface Area 1066
- **15.6** Triple Integrals 1069

Discovery Project • Volumes of Hyperspheres 1080

**15.7** Triple Integrals in Cylindrical Coordinates 1080

Discovery Project • The Intersection of Three Cylinders 1084

**15.8** Triple Integrals in Spherical Coordinates 1085

Applied Project • Roller Derby 1092

**15.9** Change of Variables in Multiple Integrals 1092

Review 1101

**Problems Plus 1105** 

## 16 Vector Calculus

1107



- **16.1** Vector Fields 1108
- **16.2** Line Integrals 1115
- **16.3** The Fundamental Theorem for Line Integrals 1127
- **16.4** Green's Theorem 1136
- **16.5** Curl and Divergence 1143
- **16.6** Parametric Surfaces and Their Areas 1151
- **16.7** Surface Integrals 1162
- **16.8** Stokes' Theorem 1174

Writing Project • Three Men and Two Theorems 1180

16.9	The Divergence Theorem	1181

**16.10** Summary 1187

Review 1188

**Problems Plus 1191** 



1193



- **17.1** Second-Order Linear Equations 1194
- 17.2 Nonhomogeneous Linear Equations 1200
- **17.3** Applications of Second-Order Differential Equations 1208
- **17.4** Series Solutions 1216 Review 1221

# **Appendixes**

A1

- A Numbers, Inequalities, and Absolute Values A2
- **B** Coordinate Geometry and Lines A10
- **C** Graphs of Second-Degree Equations A16
- **D** Trigonometry A24
- **E** Sigma Notation A34
- **F** Proofs of Theorems A39
- **G** Complex Numbers A48
- **H** Answers to Odd-Numbered Exercises A57

Index

A131

# **Preface**

A great discovery solves a great problem but there is a grain of discovery in the solution of any problem. Your problem may be modest; but if it challenges your curiosity and brings into play your inventive faculties, and if you solve it by your own means, you may experience the tension and enjoy the triumph of discovery.

GEORGE POLYA

The art of teaching, Mark Van Doren said, is the art of assisting discovery. I have tried to write a book that assists students in discovering calculus—both for its practical power and its surprising beauty. In this edition, as in the first seven editions, I aim to convey to the student a sense of the utility of calculus and develop technical competence, but I also strive to give some appreciation for the intrinsic beauty of the subject. Newton undoubtedly experienced a sense of triumph when he made his great discoveries. I want students to share some of that excitement.

The emphasis is on understanding concepts. I think that nearly everybody agrees that this should be the primary goal of calculus instruction. In fact, the impetus for the current calculus reform movement came from the Tulane Conference in 1986, which formulated as their first recommendation:

#### Focus on conceptual understanding.

I have tried to implement this goal through the *Rule of Three*: "Topics should be presented geometrically, numerically, and algebraically." Visualization, numerical and graphical experimentation, and other approaches have changed how we teach conceptual reasoning in fundamental ways. More recently, the Rule of Three has been expanded to become the *Rule of Four* by emphasizing the verbal, or descriptive, point of view as well.

In writing the eighth edition my premise has been that it is possible to achieve conceptual understanding and still retain the best traditions of traditional calculus. The book contains elements of reform, but within the context of a traditional curriculum.

### **Alternate Versions**

I have written several other calculus textbooks that might be preferable for some instructors. Most of them also come in single variable and multivariable versions.

- Calculus: Early Transcendentals, Eighth Edition, is similar to the present textbook except that the exponential, logarithmic, and inverse trigonometric functions are covered in the first semester.
- Essential Calculus, Second Edition, is a much briefer book (840 pages), though it
  contains almost all of the topics in Calculus, Eighth Edition. The relative brevity is
  achieved through briefer exposition of some topics and putting some features on the
  website.

- Essential Calculus: Early Transcendentals, Second Edition, resembles Essential Calculus, but the exponential, logarithmic, and inverse trigonometric functions are covered in Chapter 3.
- Calculus: Concepts and Contexts, Fourth Edition, emphasizes conceptual understanding even more strongly than this book. The coverage of topics is not encyclopedic and the material on transcendental functions and on parametric equations is woven throughout the book instead of being treated in separate chapters.
- Calculus: Early Vectors introduces vectors and vector functions in the first semester
  and integrates them throughout the book. It is suitable for students taking engineering and physics courses concurrently with calculus.
- Brief Applied Calculus is intended for students in business, the social sciences, and the life sciences.
- *Biocalculus: Calculus for the Life Sciences* is intended to show students in the life sciences how calculus relates to biology.
- Biocalculus: Calculus, Probability, and Statistics for the Life Sciences contains all the content of Biocalculus: Calculus for the Life Sciences as well as three additional chapters covering probability and statistics.

### What's New in the Eighth Edition?

The changes have resulted from talking with my colleagues and students at the University of Toronto and from reading journals, as well as suggestions from users and reviewers. Here are some of the many improvements that I've incorporated into this edition:

- The data in examples and exercises have been updated to be more timely.
- New examples have been added (see Examples 5.1.5, 11.2.5, and 14.3.3, for instance). And the solutions to some of the existing examples have been amplified.
- Three new projects have been added: The project *Planes and Birds: Minimizing Energy* (page 271) asks how birds can minimize power and energy by flapping their wings versus gliding. The project *Controlling Red Blood Cell Loss During Surgery* (page 473) describes the ANH procedure, in which blood is extracted from the patient before an operation and is replaced by saline solution. This dilutes the patient's blood so that fewer red blood cells are lost during bleeding and the extracted blood is returned to the patient after surgery. In the project *The Speedo LZR Racer* (page 976) it is explained that this suit reduces drag in the water and, as a result, many swimming records were broken. Students are asked why a small decrease in drag can have a big effect on performance.
- I have streamlined Chapter 15 (Multiple Integrals) by combining the first two sections so that iterated integrals are treated earlier.
- More than 20% of the exercises in each chapter are new. Here are some of my favorites: 2.1.61, 2.2.34–36, 3.3.30, 3.3.54, 3.7.39, 3.7.67, 4.1.19–20, 4.2.67–68, 4.4.63, 5.1.51, 6.2.79, 6.7.54, 6.8.90, 8.1.39, 12.5.81, 12.6.29–30, 14.6.65–66. In addition, there are some good new Problems Plus. (See Problems 10–12 on page 201, Problem 10 on page 290, Problems 14–15 on pages 353–54, and Problem 8 on page 1026.)

### **Features**

#### Conceptual Exercises

The most important way to foster conceptual understanding is through the problems that we assign. To that end I have devised various types of problems. Some exercise sets begin with requests to explain the meanings of the basic concepts of the section. (See, for instance, the first few exercises in Sections 1.5, 1.8, 11.2, 14.2, and 14.3.) Similarly, all the review sections begin with a Concept Check and a True-False Quiz. Other exercises test conceptual understanding through graphs or tables (see Exercises 2.1.17, 2.2.33–36, 2.2.45–50, 9.1.11–13, 10.1.24–27, 11.10.2, 13.2.1–2, 13.3.33–39, 14.1.1–2, 14.1.32–38, 14.1.41–44, 14.3.3–10, 14.6.1–2, 14.7.3–4, 15.1.6–8, 16.1.11–18, 16.2.17–18, and 16.3.1–2).

Another type of exercise uses verbal description to test conceptual understanding (see Exercises 1.8.10, 2.2.64, 3.3.57–58, and 7.8.67). I particularly value problems that combine and compare graphical, numerical, and algebraic approaches (see Exercises 2.7.25, 3.4.33–34, and 9.4.4).

#### Graded Exercise Sets

Each exercise set is carefully graded, progressing from basic conceptual exercises and skill-development problems to more challenging problems involving applications and proofs.

#### Real-World Data

My assistants and I spent a great deal of time looking in libraries, contacting companies and government agencies, and searching the Internet for interesting real-world data to introduce, motivate, and illustrate the concepts of calculus. As a result, many of the examples and exercises deal with functions defined by such numerical data or graphs. See, for instance, Figure 1 in Section 1.1 (seismograms from the Northridge earthquake), Exercise 2.2.33 (unemployment rates), Exercise 4.1.16 (velocity of the space shuttle Endeavour), and Figure 4 in Section 4.4 (San Francisco power consumption). Functions of two variables are illustrated by a table of values of the wind-chill index as a function of air temperature and wind speed (Example 14.1.2). Partial derivatives are introduced in Section 14.3 by examining a column in a table of values of the heat index (perceived air temperature) as a function of the actual temperature and the relative humidity. This example is pursued further in connection with linear approximations (Example 14.4.3). Directional derivatives are introduced in Section 14.6 by using a temperature contour map to estimate the rate of change of temperature at Reno in the direction of Las Vegas. Double integrals are used to estimate the average snowfall in Colorado on December 20–21, 2006 (Example 15.1.9). Vector fields are introduced in Section 16.1 by depictions of actual velocity vector fields showing San Francisco Bay wind patterns.

#### Projects

One way of involving students and making them active learners is to have them work (perhaps in groups) on extended projects that give a feeling of substantial accomplishment when completed. I have included four kinds of projects: *Applied Projects* involve applications that are designed to appeal to the imagination of students. The project after Section 9.3 asks whether a ball thrown upward takes longer to reach its maximum height or to fall back to its original height. (The answer might surprise you.) The project after Section 14.8 uses Lagrange multipliers to determine the masses of the three stages of a rocket so as to minimize the total mass while enabling the rocket to reach a desired

velocity. Laboratory Projects involve technology; the one following Section 10.2 shows how to use Bézier curves to design shapes that represent letters for a laser printer. Writing Projects ask students to compare present-day methods with those of the founders of calculus—Fermat's method for finding tangents, for instance. Suggested references are supplied. Discovery Projects anticipate results to be discussed later or encourage discovery through pattern recognition (see the one following Section 7.6). Others explore aspects of geometry: tetrahedra (after Section 12.4), hyperspheres (after Section 15.6), and intersections of three cylinders (after Section 15.7). Additional projects can be found in the Instructor's Guide (see, for instance, Group Exercise 4.1: Position from Samples).

#### Problem Solving

Students usually have difficulties with problems for which there is no single well-defined procedure for obtaining the answer. I think nobody has improved very much on George Polya's four-stage problem-solving strategy and, accordingly, I have included a version of his problem-solving principles following Chapter 1. They are applied, both explicitly and implicitly, throughout the book. After the other chapters I have placed sections called *Problems Plus*, which feature examples of how to tackle challenging calculus problems. In selecting the varied problems for these sections I kept in mind the following advice from David Hilbert: "A mathematical problem should be difficult in order to entice us, yet not inaccessible lest it mock our efforts." When I put these challenging problems on assignments and tests I grade them in a different way. Here I reward a student significantly for ideas toward a solution and for recognizing which problem-solving principles are relevant.

### Dual Treatment of Exponential and Logarithmic Functions

There are two possible ways of treating the exponential and logarithmic functions and each method has its passionate advocates. Because one often finds advocates of both approaches teaching the same course, I include full treatments of both methods. In Sections 6.2, 6.3, and 6.4 the exponential function is defined first, followed by the logarithmic function as its inverse. (Students have seen these functions introduced this way since high school.) In the alternative approach, presented in Sections 6.2\*, 6.3\*, and 6.4\*, the logarithm is defined as an integral and the exponential function is its inverse. This latter method is, of course, less intuitive but more elegant. You can use whichever treatment you prefer.

If the first approach is taken, then much of Chapter 6 can be covered before Chapters 4 and 5, if desired. To accommodate this choice of presentation there are specially identified problems involving integrals of exponential and logarithmic functions at the end of the appropriate sections of Chapters 4 and 5. This order of presentation allows a faster-paced course to teach the transcendental functions and the definite integral in the first semester of the course.

For instructors who would like to go even further in this direction I have prepared an alternate edition of this book, called *Calculus: Early Transcendentals*, Eighth Edition, in which the exponential and logarithmic functions are introduced in the first chapter. Their limits and derivatives are found in the second and third chapters at the same time as polynomials and the other elementary functions.

#### Tools for Enriching Calculus

TEC is a companion to the text and is intended to enrich and complement its contents. (It is now accessible in the eBook via CourseMate and Enhanced WebAssign. Selected Visuals and Modules are available at www.stewartcalculus.com.) Developed by Harvey Keynes, Dan Clegg, Hubert Hohn, and myself, TEC uses a discovery and exploratory

approach. In sections of the book where technology is particularly appropriate, marginal icons direct students to TEC Modules that provide a laboratory environment in which they can explore the topic in different ways and at different levels. Visuals are animations of figures in text; Modules are more elaborate activities and include exercises. Instructors can choose to become involved at several different levels, ranging from simply encouraging students to use the Visuals and Modules for independent exploration, to assigning specific exercises from those included with each Module, or to creating additional exercises, labs, and projects that make use of the Visuals and Modules.

TEC also includes Homework Hints for representative exercises (usually odd-numbered) in every section of the text, indicated by printing the exercise number in red. These hints are usually presented in the form of questions and try to imitate an effective teaching assistant by functioning as a silent tutor. They are constructed so as not to reveal any more of the actual solution than is minimally necessary to make further progress.

#### Enhanced WebAssign

Technology is having an impact on the way homework is assigned to students, particularly in large classes. The use of online homework is growing and its appeal depends on ease of use, grading precision, and reliability. With the Eighth Edition we have been working with the calculus community and WebAssign to develop an online homework system. Up to 70% of the exercises in each section are assignable as online homework, including free response, multiple choice, and multi-part formats.

The system also includes Active Examples, in which students are guided in step-bystep tutorials through text examples, with links to the textbook and to video solutions.

#### Website

Visit CengageBrain.com or stewartcalculus.com for these additional materials:

- Homework Hints
- Algebra Review
- Lies My Calculator and Computer Told Me
- History of Mathematics, with links to the better historical websites
- Additional Topics (complete with exercise sets): Fourier Series, Formulas for the Remainder Term in Taylor Series, Rotation of Axes
- Archived Problems (drill exercises that appeared in previous editions, together with their solutions)
- Challenge Problems (some from the Problems Plus sections from prior editions)
- Links, for particular topics, to outside Web resources
- Selected Visuals and Modules from Tools for Enriching Calculus (TEC)

### Content

**Diagnostic Tests** 

The book begins with four diagnostic tests, in Basic Algebra, Analytic Geometry, Functions, and Trigonometry.

A Preview of Calculus

This is an overview of the subject and includes a list of questions to motivate the study of calculus.

#### 1 Functions and Limits

From the beginning, multiple representations of functions are stressed: verbal, numerical, visual, and algebraic. A discussion of mathematical models leads to a review of the standard functions from these four points of view. The material on limits is motivated by a prior discussion of the tangent and velocity problems. Limits are treated from descriptive, graphical, numerical, and algebraic points of view. Section 1.7, on the precise epsilon-delta defintion of a limit, is an optional section.

#### 2 Derivatives

The material on derivatives is covered in two sections in order to give students more time to get used to the idea of a derivative as a function. The examples and exercises explore the meanings of derivatives in various contexts. Higher derivatives are introduced in Section 2.2.

#### 3 Applications of Differentiation

The basic facts concerning extreme values and shapes of curves are deduced from the Mean Value Theorem. Graphing with technology emphasizes the interaction between calculus and calculators and the analysis of families of curves. Some substantial optimization problems are provided, including an explanation of why you need to raise your head 42° to see the top of a rainbow.

#### 4 Integrals

The area problem and the distance problem serve to motivate the definite integral, with sigma notation introduced as needed. (Full coverage of sigma notation is provided in Appendix E.) Emphasis is placed on explaining the meanings of integrals in various contexts and on estimating their values from graphs and tables.

#### **5** Applications of Integration

Here I present the applications of integration—area, volume, work, average value—that can reasonably be done without specialized techniques of integration. General methods are emphasized. The goal is for students to be able to divide a quantity into small pieces, estimate with Riemann sums, and recognize the limit as an integral.

#### 6 Inverse Functions: Exponential, Logarithmic, and Inverse Trigonometric Functions

As discussed more fully on page xiv, only one of the two treatments of these functions need be covered. Exponential growth and decay are covered in this chapter.

#### 7 Techniques of Integration

All the standard methods are covered but, of course, the real challenge is to be able to recognize which technique is best used in a given situation. Accordingly, in Section 7.5, I present a strategy for integration. The use of computer algebra systems is discussed in Section 7.6.

# 8 Further Applications of Integration

Here are the applications of integration—arc length and surface area—for which it is useful to have available all the techniques of integration, as well as applications to biology, economics, and physics (hydrostatic force and centers of mass). I have also included a section on probability. There are more applications here than can realistically be covered in a given course. Instructors should select applications suitable for their students and for which they themselves have enthusiasm.

#### 9 Differential Equations

Modeling is the theme that unifies this introductory treatment of differential equations. Direction fields and Euler's method are studied before separable and linear equations are solved explicitly, so that qualitative, numerical, and analytic approaches are given equal

consideration. These methods are applied to the exponential, logistic, and other models for population growth. The first four or five sections of this chapter serve as a good introduction to first-order differential equations. An optional final section uses predatorprey models to illustrate systems of differential equations.

# 10 Parametric Equations and Polar Coordinates

This chapter introduces parametric and polar curves and applies the methods of calculus to them. Parametric curves are well suited to laboratory projects; the two presented here involve families of curves and Bézier curves. A brief treatment of conic sections in polar coordinates prepares the way for Kepler's Laws in Chapter 13.

#### 11 Infinite Sequences and Series

The convergence tests have intuitive justifications (see page 759) as well as formal proofs. Numerical estimates of sums of series are based on which test was used to prove convergence. The emphasis is on Taylor series and polynomials and their applications to physics. Error estimates include those from graphing devices.

# 12 Vectors and the Geometry of Space

The material on three-dimensional analytic geometry and vectors is divided into two chapters. Chapter 12 deals with vectors, the dot and cross products, lines, planes, and surfaces.

#### **13 Vector Functions**

This chapter covers vector-valued functions, their derivatives and integrals, the length and curvature of space curves, and velocity and acceleration along space curves, culminating in Kepler's laws.

#### 14 Partial Derivatives

Functions of two or more variables are studied from verbal, numerical, visual, and algebraic points of view. In particular, I introduce partial derivatives by looking at a specific column in a table of values of the heat index (perceived air temperature) as a function of the actual temperature and the relative humidity.

#### 15 Multiple Integrals

Contour maps and the Midpoint Rule are used to estimate the average snowfall and average temperature in given regions. Double and triple integrals are used to compute probabilities, surface areas, and (in projects) volumes of hyperspheres and volumes of intersections of three cylinders. Cylindrical and spherical coordinates are introduced in the context of evaluating triple integrals.

#### **16 Vector Calculus**

Vector fields are introduced through pictures of velocity fields showing San Francisco Bay wind patterns. The similarities among the Fundamental Theorem for line integrals, Green's Theorem, Stokes' Theorem, and the Divergence Theorem are emphasized.

# 17 Second-Order Differential Equations

Since first-order differential equations are covered in Chapter 9, this final chapter deals with second-order linear differential equations, their application to vibrating springs and electric circuits, and series solutions.

### **Ancillaries**

*Calculus*, Eighth Edition, is supported by a complete set of ancillaries developed under my direction. Each piece has been designed to enhance student understanding and to facilitate creative instruction. The tables on pages xxi–xxii describe each of these ancillaries.

### **Acknowledgments**

The preparation of this and previous editions has involved much time spent reading the reasoned (but sometimes contradictory) advice from a large number of astute reviewers. I greatly appreciate the time they spent to understand my motivation for the approach taken. I have learned something from each of them.

#### Eighth Edition Reviewers

Jay Abramson, Arizona State University
Adam Bowers, University of California San Diego
Neena Chopra, The Pennsylvania State University
Edward Dobson, Mississippi State University
Isaac Goldbring, University of Illinois at Chicago
Lea Jenkins, Clemson University
Rebecca Wahl, Butler University

#### Technology Reviewers

Maria Andersen, Muskegon Community College Eric Aurand, Eastfield College Joy Becker, University of Wisconsin–Stout Przemyslaw Bogacki, Old Dominion University Amy Elizabeth Bowman, University of Alabama in Huntsville

in Huntsville

Monica Brown, University of Missouri–St. Louis

Roxanne Byrne, University of Colorado at Denver and
Health Sciences Center

Teri Christiansen, University of Missouri–Columbia
Bobby Dale Daniel, Lamar University
Jennifer Daniel, Lamar University

Andras Domokos, California State University, Sacramento

Jane Golden, Hillsborough Community College Semion Gutman, University of Oklahoma Diane Hoffoss, University of San Diego Lorraine Hughes, Mississippi State University

Timothy Flaherty, Carnegie Mellon University

Jay Jahangiri, Kent State University

Lee Gibson, University of Louisville

John Jernigan, Community College of Philadelphia

Brian Karasek, South Mountain Community College Jason Kozinski, University of Florida Carole Krueger, The University of Texas at Arlington Ken Kubota, University of Kentucky John Mitchell, Clark College Donald Paul, Tulsa Community College Chad Pierson, University of Minnesota, Duluth Lanita Presson, University of Alabama in Huntsville Karin Reinhold, State University of New York at Albany Thomas Riedel, University of Louisville Christopher Schroeder, Morehead State University Angela Sharp, University of Minnesota, Duluth Patricia Shaw, Mississippi State University Carl Spitznagel, John Carroll University Mohammad Tabanjeh, Virginia State University Capt. Koichi Takagi, United States Naval Academy Lorna TenEyck, Chemeketa Community College Roger Werbylo, Pima Community College David Williams, Clayton State University

Zhuan Ye, Northern Illinois University

#### Previous Edition Reviewers

B. D. Aggarwala, University of Calgary
John Alberghini, Manchester Community College
Michael Albert, Carnegie-Mellon University
Daniel Anderson, University of Iowa
Amy Austin, Texas A&M University
Donna J. Bailey, Northeast Missouri State University
Wayne Barber, Chemeketa Community College
Marilyn Belkin, Villanova University
Neil Berger, University of Illinois, Chicago
David Berman, University of New Orleans
Anthony J. Bevelacqua, University of North Dakota
Richard Biggs, University of Western Ontario

Robert Blumenthal, Oglethorpe University
Martina Bode, Northwestern University
Barbara Bohannon, Hofstra University
Jay Bourland, Colorado State University
Philip L. Bowers, Florida State University
Amy Elizabeth Bowman, University of Alabama in Huntsville
Stephen W. Brady, Wichita State University
Michael Breen, Tennessee Technological University
Robert N. Bryan, University of Western Ontario
David Buchthal, University of Akron
Jenna Carpenter, Louisiana Tech University
Jorge Cassio, Miami-Dade Community College

Jack Ceder, University of California, Santa Barbara

Scott Chapman, Trinity University

Zhen-Qing Chen, University of Washington-Seattle

James Choike, Oklahoma State University

Barbara Cortzen, DePaul University

Carl Cowen, Purdue University

Philip S. Crooke, Vanderbilt University

Charles N. Curtis, Missouri Southern State College

Daniel Cyphert, Armstrong State College

Robert Dahlin

M. Hilary Davies, University of Alaska Anchorage

Gregory J. Davis, University of Wisconsin-Green Bay

Elias Deeba, University of Houston-Downtown

Daniel DiMaria, Suffolk Community College

Seymour Ditor, University of Western Ontario

Greg Dresden, Washington and Lee University

Daniel Drucker, Wayne State University

Kenn Dunn, Dalhousie University

Dennis Dunninger, Michigan State University

Bruce Edwards, University of Florida

David Ellis, San Francisco State University

John Ellison, Grove City College

Martin Erickson, Truman State University

Garret Etgen, University of Houston

Theodore G. Faticoni, Fordham University

Laurene V. Fausett, Georgia Southern University

Norman Feldman, Sonoma State University

Le Baron O. Ferguson, University of California—Riverside

Newman Fisher, San Francisco State University

José D. Flores, The University of South Dakota

William Francis, Michigan Technological University

James T. Franklin, Valencia Community College, East

Stanley Friedlander, Bronx Community College

Patrick Gallagher, Columbia University-New York

Paul Garrett, University of Minnesota-Minneapolis

Frederick Gass, Miami University of Ohio

Bruce Gilligan, University of Regina

Matthias K. Gobbert, University of Maryland, Baltimore County

Gerald Goff, Oklahoma State University

Stuart Goldenberg, California Polytechnic State University

John A. Graham, Buckingham Browne & Nichols School

Richard Grassl, University of New Mexico

Michael Gregory, University of North Dakota

Charles Groetsch, University of Cincinnati

Paul Triantafilos Hadavas, Armstrong Atlantic State University

Salim M. Haïdar, Grand Valley State University

D. W. Hall, Michigan State University

Robert L. Hall, University of Wisconsin-Milwaukee

Howard B. Hamilton, California State University, Sacramento

Darel Hardy, Colorado State University

Shari Harris, John Wood Community College

Gary W. Harrison, College of Charleston

Melvin Hausner, New York University/Courant Institute

Curtis Herink, Mercer University

Russell Herman, University of North Carolina at Wilmington

Allen Hesse, Rochester Community College

Randall R. Holmes, Auburn University

James F. Hurley, *University of Connecticut* 

 $Amer\ Iqbal,\ University\ of\ Washington — Seattle$ 

Matthew A. Isom, Arizona State University

Gerald Janusz, University of Illinois at Urbana-Champaign

John H. Jenkins, Embry-Riddle Aeronautical University,

Prescott Campus

Clement Jeske, University of Wisconsin, Platteville

Carl Jockusch, University of Illinois at Urbana-Champaign

Jan E. H. Johansson, University of Vermont

Jerry Johnson, Oklahoma State University

Zsuzsanna M. Kadas, St. Michael's College

Nets Katz, Indiana University Bloomington

Matt Kaufman

Matthias Kawski, Arizona State University

Frederick W. Keene, Pasadena City College

Robert L. Kelley, University of Miami

Akhtar Khan, Rochester Institute of Technology

Marianne Korten, Kansas State University

Virgil Kowalik, Texas A&I University

Kevin Kreider, University of Akron

Leonard Krop, DePaul University

Mark Krusemeyer, Carleton College

John C. Lawlor, *University of Vermont* 

Christopher C. Leary, State University of New York at Geneseo

David Leeming, University of Victoria

Sam Lesseig, Northeast Missouri State University

Phil Locke, University of Maine

Joyce Longman, Villanova University

Joan McCarter, Arizona State University

Phil McCartney, Northern Kentucky University Igor Malyshev, San Jose State University

Larry Mansfield, Queens College

Mary Martin, Colgate University

Nathaniel F. G. Martin, University of Virginia

Gerald Y. Matsumoto, American River College

James McKinney, California State Polytechnic University, Pomona

Tom Metzger, University of Pittsburgh

Richard Millspaugh, University of North Dakota

Lon H. Mitchell, Virginia Commonwealth University

Michael Montaño, Riverside Community College

Teri Jo Murphy, University of Oklahoma

Martin Nakashima, California State Polytechnic University, Pomona

Ho Kuen Ng, San Jose State University

Richard Nowakowski, Dalhousie University

Hussain S. Nur, California State University, Fresno

Norma Ortiz-Robinson, Virginia Commonwealth University

Wayne N. Palmer, Utica College

Vincent Panico, University of the Pacific

F. J. Papp, University of Michigan-Dearborn

Mike Penna, Indiana University-Purdue University Indianapolis

Mark Pinsky, Northwestern University

Lothar Redlin, The Pennsylvania State University

Joel W. Robbin, University of Wisconsin-Madison

Lila Roberts, Georgia College and State University

E. Arthur Robinson, Jr., The George Washington University

Richard Rockwell, Pacific Union College

Rob Root, Lafayette College

Richard Ruedemann, Arizona State University

David Ryeburn, Simon Fraser University

Richard St. Andre, Central Michigan University

Ricardo Salinas, San Antonio College

Robert Schmidt, South Dakota State University

Eric Schreiner, Western Michigan University

Mihr J. Shah, Kent State University-Trumbull

Qin Sheng, Baylor University

Theodore Shifrin, University of Georgia

Wayne Skrapek, University of Saskatchewan

Larry Small, Los Angeles Pierce College

Teresa Morgan Smith, Blinn College

William Smith, University of North Carolina

Donald W. Solomon, University of Wisconsin-Milwaukee

 $Edward\ Spitznagel,\ Washington\ University$ 

Joseph Stampfli, *Indiana University* Kristin Stoley, *Blinn College*  M. B. Tavakoli, Chaffey College

Magdalena Toda, Texas Tech University

Ruth Trygstad, Salt Lake Community College

Paul Xavier Uhlig, St. Mary's University, San Antonio

Stan Ver Nooy, University of Oregon

Andrei Verona, California State University-Los Angeles

Klaus Volpert, Villanova University

Russell C. Walker, Carnegie Mellon University

William L. Walton, McCallie School

Peiyong Wang, Wayne State University

Jack Weiner, University of Guelph

Alan Weinstein, University of California, Berkeley

Theodore W. Wilcox, Rochester Institute of Technology

Steven Willard, University of Alberta

Robert Wilson, University of Wisconsin-Madison

Jerome Wolbert, University of Michigan-Ann Arbor

Dennis H. Wortman, University of Massachusetts, Boston

Mary Wright, Southern Illinois University-Carbondale

Paul M. Wright, Austin Community College Xian Wu, University of South Carolina

In addition, I would like to thank R. B. Burckel, Bruce Colletti, David Behrman, John Dersch, Gove Effinger, Bill Emerson, Dan Kalman, Quyan Khan, Alfonso Gracia-Saz, Allan MacIsaac, Tami Martin, Monica Nitsche, Lamia Raffo, Norton Starr, and Jim Trefzger for their suggestions; Al Shenk and Dennis Zill for permission to use exercises from their calculus texts; COMAP for permission to use project material; George Bergman, David Bleecker, Dan Clegg, Victor Kaftal, Anthony Lam, Jamie Lawson, Ira Rosenholtz, Paul Sally, Lowell Smylie, and Larry Wallen for ideas for exercises; Dan Drucker for the roller derby project; Thomas Banchoff, Tom Farmer, Fred Gass, John Ramsay, Larry Riddle, Philip Straffin, and Klaus Volpert for ideas for projects; Dan Anderson, Dan Clegg, Jeff Cole, Dan Drucker, and Barbara Frank for solving the new exercises and suggesting ways to improve them; Marv Riedesel and Mary Johnson for accuracy in proofreading; Andy Bulman-Fleming, Lothar Redlin, Gina Sanders, and Saleem Watson for additional proofreading; and Jeff Cole and Dan Clegg for their careful preparation and proofreading of the answer manuscript.

In addition, I thank those who have contributed to past editions: Ed Barbeau, Jordan Bell, George Bergman, Fred Brauer, Andy Bulman-Fleming, Bob Burton, David Cusick, Tom DiCiccio, Garret Etgen, Chris Fisher, Leon Gerber, Stuart Goldenberg, Arnold Good, Gene Hecht, Harvey Keynes, E. L. Koh, Zdislav Kovarik, Kevin Kreider, Emile LeBlanc, David Leep, Gerald Leibowitz, Larry Peterson, Mary Pugh, Lothar Redlin, Carl Riehm, John Ringland, Peter Rosenthal, Dusty Sabo, Doug Shaw, Dan Silver, Simon Smith, Norton Starr, Saleem Watson, Alan Weinstein, and Gail Wolkowicz.

I also thank Kathi Townes, Stephanie Kuhns, Kristina Elliott, and Kira Abdallah of TECHarts for their production services and the following Cengage Learning staff: Cheryll Linthicum, content project manager; Stacy Green, senior content developer; Samantha Lugtu, associate content developer; Stephanie Kreuz, product assistant; Lynh Pham, media developer; Ryan Ahern, marketing manager; and Vernon Boes, art director. They have all done an outstanding job.

I have been very fortunate to have worked with some of the best mathematics editors in the business over the past three decades: Ron Munro, Harry Campbell, Craig Barth, Jeremy Hayhurst, Gary Ostedt, Bob Pirtle, Richard Stratton, Liz Covello, and now Neha Taleja. All of them have contributed greatly to the success of this book.

JAMES STEWART

#### **Ancillaries for Instructors**

#### **Instructor's Guide**

by Douglas Shaw

ISBN 978-1-305-27178-4

Each section of the text is discussed from several viewpoints. The Instructor's Guide contains suggested time to allot, points to stress, text discussion topics, core materials for lecture, workshop/discussion suggestions, group work exercises in a form suitable for handout, and suggested homework assignments.

#### **Complete Solutions Manual**

#### **Single Variable**

By Daniel Anderson, Jeffery A. Cole, and Daniel Drucker ISBN 978-1-305-27610-9

#### Multivariable

By Dan Clegg and Barbara Frank ISBN 978-1-305-27611-6

Includes worked-out solutions to all exercises in the text.

#### **Printed Test Bank**

By William Steven Harmon ISBN 978-1-305-27180-7

> Contains text-specific multiple-choice and free response test items.

#### **Cengage Learning Testing Powered by Cognero**

(login.cengage.com)

This flexible online system allows you to author, edit, and manage test bank content from multiple Cengage Learning solutions; create multiple test versions in an instant; and deliver tests from your LMS, your classroom, or wherever you want.



#### **Ancillaries for Instructors and Students**

#### **Stewart Website**

www.stewartcalculus.com

Contents: *Homework Hints* ■ *Algebra Review* ■ *Additional Topics* ■ *Drill exercises* ■ *Challenge Problems* ■ *Web Links* ■ *History of Mathematics* ■ *Tools for Enriching* Calculus (TEC)

#### **TEC** TOOLS FOR ENRICHING™ CALCULUS

By James Stewart, Harvey Keynes, Dan Clegg, and developer Hubert Hohn

Tools for Enriching Calculus (TEC) functions as both a powerful tool for instructors and as a tutorial environment in which students can explore and review selected topics. The Flash simulation modules in TEC include instructions, written and audio explanations of the concepts, and exercises. TEC is accessible in the eBook via CourseMate and Enhanced WebAssign. Selected Visuals and Modules are available at www.stewartcalculus.com.

### WebAssign Enhanced WebAssign®

www.webassign.net

Printed Access Code: ISBN 978-1-285-85826-5 Instant Access Code ISBN: 978-1-285-85825-8

Exclusively from Cengage Learning, Enhanced WebAssign offers an extensive online program for Stewart's Calculus to encourage the practice that is so critical for concept mastery. The meticulously crafted pedagogy and exercises in our proven texts become even more effective in Enhanced WebAssign, supplemented by multimedia tutorial support and immediate feedback as students complete their assignments. *Key features include:* 

- Thousands of homework problems that match your textbook's end-of-section exercises
- Opportunities for students to review prerequisite skills and content both at the start of the course and at the beginning of each section
- Read It *eBook pages*, Watch It *videos*, Master It *tutorials*, and Chat About It links
- A customizable Cengage YouBook with highlighting, notetaking, and search features, as well as links to multimedia resources
- Personal Study Plans (based on diagnostic quizzing) that identify chapter topics that students will need to master
- A WebAssign Answer Evaluator that recognizes and accepts equivalent mathematical responses in the same way an instructor grades
- *A* Show My Work feature that gives instructors the option of seeing students' detailed solutions
- Visualizing Calculus Animations, Lecture Videos, and more

■ Electronic items ■ Printed items

(Table continues on page xxii)

#### Cengage Customizable YouBook

YouBook is an eBook that is both interactive and customizable. Containing all the content from Stewart's Calculus, YouBook features a text edit tool that allows instructors to modify the textbook narrative as needed. With YouBook, instructors can quickly reorder entire sections and chapters or hide any content they don't teach to create an eBook that perfectly matches their syllabus. Instructors can further customize the text by adding instructor-created or YouTube video links. Additional media assets include animated figures, video clips, highlighting and note-taking features, and more. YouBook is available within Enhanced WebAssign.

#### **CourseMate**

CourseMate is a perfect self-study tool for students, and requires no set up from instructors. CourseMate brings course concepts to life with interactive learning, study, and exam preparation tools that support the printed textbook. Course-Mate for Stewart's Calculus includes an interactive eBook, Tools for Enriching Calculus, videos, quizzes, flashcards, and more. For instructors, CourseMate includes Engagement Tracker, a first-of-its-kind tool that monitors student engagement.

#### CengageBrain.com

To access additional course materials, please visit www.cengagebrain.com. At the CengageBrain.com home page, search for the ISBN of your title (from the back cover of your book) using the search box at the top of the page. This will take you to the product page where these resources can be found.



#### **Ancillaries for Students**

#### **Student Solutions Manual**

#### **Single Variable**

By Daniel Anderson, Jeffery A. Cole, and Daniel Drucker ISBN 978-1-305-27181-4

#### Multivariable

By Dan Clegg and Barbara Frank ISBN 978-1-305-27182-1

Provides completely worked-out solutions to all oddnumbered exercises in the text, giving students a chance to check their answer and ensure they took the correct steps to arrive at the answer. The Student Solutions Manual can be ordered or accessed online as an eBook at www.cengagebrain.com by searching the ISBN.

#### **Study Guide**

#### **Single Variable**

By Richard St. Andre ISBN 978-1-305-27913-1

#### Multivariable

By Richard St. Andre ISBN 978-1-305-27184-5

For each section of the text, the Study Guide provides students with a brief introduction, a short list of concepts to master, and summary and focus questions with explained answers. The Study Guide also contains self-tests with exam-style questions. The Study Guide can be ordered or accessed online as an eBook at www.cengagebrain.com by searching the ISBN.

#### **A Companion to Calculus**

By Dennis Ebersole, Doris Schattschneider, Alicia Sevilla, and Kay Somers

ISBN 978-0-495-01124-8

Written to improve algebra and problem-solving skills of students taking a calculus course, every chapter in this companion is keyed to a calculus topic, providing conceptual background and specific algebra techniques needed to understand and solve calculus problems related to that topic. It is designed for calculus courses that integrate the review of precalculus concepts or for individual use. Order a copy of the text or access the eBook online at www.cengagebrain.com by searching the ISBN.

#### **Linear Algebra for Calculus**

by Konrad J. Heuvers, William P. Francis, John H. Kuisti, Deborah F. Lockhart, Daniel S. Moak, and Gene M. Ortner ISBN 978-0-534-25248-9

This comprehensive book, designed to supplement the calculus course, provides an introduction to and review of the basic ideas of linear algebra. Order a copy of the text or access the eBook online at www.cengagebrain.com by searching the ISBN.

# To the Student

Reading a calculus textbook is different from reading a newspaper or a novel, or even a physics book. Don't be discouraged if you have to read a passage more than once in order to understand it. You should have pencil and paper and calculator at hand to sketch a diagram or make a calculation.

Some students start by trying their homework problems and read the text only if they get stuck on an exercise. I suggest that a far better plan is to read and understand a section of the text before attempting the exercises. In particular, you should look at the definitions to see the exact meanings of the terms. And before you read each example, I suggest that you cover up the solution and try solving the problem yourself. You'll get a lot more from looking at the solution if you do so.

Part of the aim of this course is to train you to think logically. Learn to write the solutions of the exercises in a connected, step-by-step fashion with explanatory sentences—not just a string of disconnected equations or formulas.

The answers to the odd-numbered exercises appear at the back of the book, in Appendix H. Some exercises ask for a verbal explanation or interpretation or description. In such cases there is no single correct way of expressing the answer, so don't worry that you haven't found the definitive answer. In addition, there are often several different forms in which to express a numerical or algebraic answer, so if your answer differs from mine, don't immediately assume you're wrong. For example, if the answer given in the back of the book is  $\sqrt{2}-1$  and you obtain  $1/(1+\sqrt{2})$ , then you're right and rationalizing the denominator will show that the answers are equivalent.

The icon  $\bigcap$  indicates an exercise that definitely requires the use of either a graphing calculator or a computer with graphing software. But that doesn't mean that graphing devices can't be used to check your work on the other exercises as well. The symbol  $\bigcirc$  is reserved for problems in which the full resources of a computer algebra system (like Maple, Mathematica, or the TI-89) are required.

You will also encounter the symbol , which warns you against committing an error. I have placed this symbol in the margin in situations where I have observed that a large proportion of my students tend to make the same mistake.

Tools for Enriching Calculus, which is a companion to this text, is referred to by means of the symbol **TEC** and can be accessed in the eBook via Enhanced WebAssign and CourseMate (selected Visuals and Modules are available at www.stewartcalculus.com). It directs you to modules in which you can explore aspects of calculus for which the computer is particularly useful.

You will notice that some exercise numbers are printed in red: 5. This indicates that *Homework Hints* are available for the exercise. These hints can be found on stewartcalculus.com as well as Enhanced WebAssign and CourseMate. The homework hints ask you questions that allow you to make progress toward a solution without actually giving you the answer. You need to pursue each hint in an active manner with pencil and paper to work out the details. If a particular hint doesn't enable you to solve the problem, you can click to reveal the next hint.

I recommend that you keep this book for reference purposes after you finish the course. Because you will likely forget some of the specific details of calculus, the book will serve as a useful reminder when you need to use calculus in subsequent courses. And, because this book contains more material than can be covered in any one course, it can also serve as a valuable resource for a working scientist or engineer.

Calculus is an exciting subject, justly considered to be one of the greatest achievements of the human intellect. I hope you will discover that it is not only useful but also intrinsically beautiful.


JAMES STEWART

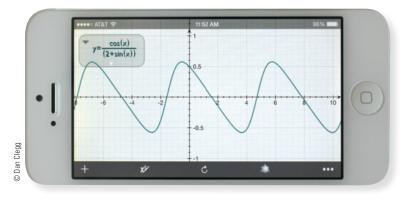
# Calculators, Computers, and Other Graphing Devices



Advances in technology continue to bring a wider variety of tools for doing mathematics. Handheld calculators are becoming more powerful, as are software programs and Internet resources. In addition, many mathematical applications have been released for smartphones and tablets such as the iPad.

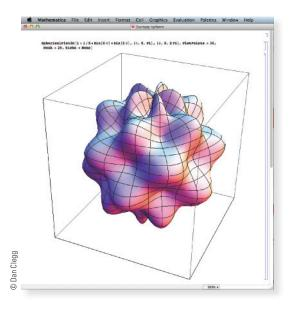
Some exercises in this text are marked with a graphing icon  $\bigcap$ , which indicates that the use of some technology is required. Often this means that we intend for a graphing device to be used in drawing the graph of a function or equation. You might also need technology to find the zeros of a graph or the points of intersection of two graphs. In some cases we will use a calculating device to solve an equation or evaluate a definite integral numerically. Many scientific and graphing calculators have these features built in, such as the Texas Instruments TI-84 or TI-Nspire CX. Similar calculators are made by Hewlett Packard, Casio, and Sharp.







xxiv

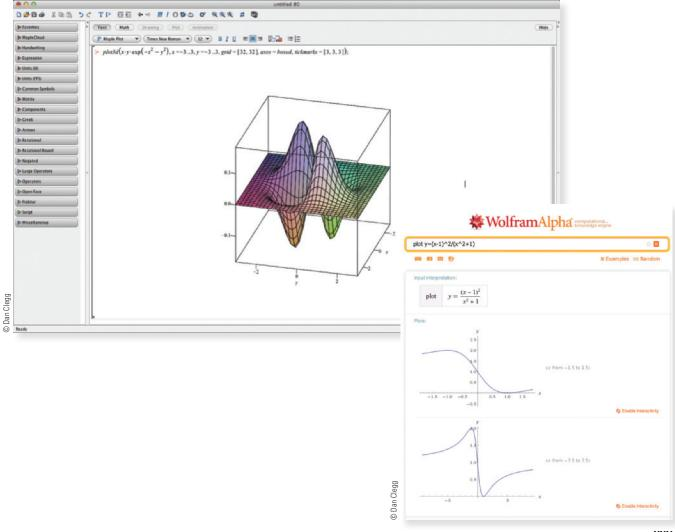


In general, when we use the term "calculator" in this book, we mean the use of any of the resources we have mentioned.

The strict icon is reserved for problems in which the full resources of a *computer algebra system* (CAS) are required. A CAS is capable of doing mathematics (like solving equations, computing derivatives or integrals) *symbolically* rather than just numerically.

Examples of well-established computer algebra systems are the computer software packages Maple and Mathematica. The WolframAlpha website uses the Mathematica engine to provide CAS functionality via the Web.

Many handheld graphing calculators have CAS capabilities, such as the TI-89 and TI-Nspire CX CAS from Texas Instruments. Some tablet and smartphone apps also provide these capabilities, such as the previously mentioned MathStudio.



# **Diagnostic Tests**

Success in calculus depends to a large extent on knowledge of the mathematics that precedes calculus: algebra, analytic geometry, functions, and trigonometry. The following tests are intended to diagnose weaknesses that you might have in these areas. After taking each test you can check your answers against the given answers and, if necessary, refresh your skills by referring to the review materials that are provided.

### **Diagnostic Test: Algebra**

1. Evaluate each expression without using a calculator.

(a) 
$$(-3)^4$$
 (b)  $-3^4$ 

(b) 
$$-3^4$$

(c) 
$$3^{-4}$$

(d) 
$$\frac{5^{23}}{5^{21}}$$

(d) 
$$\frac{5^{23}}{5^{21}}$$
 (e)  $\left(\frac{2}{3}\right)^{-2}$  (f)  $16^{-3/4}$ 

(f) 
$$16^{-3/4}$$

2. Simplify each expression. Write your answer without negative exponents.

(a) 
$$\sqrt{200} - \sqrt{32}$$

(b) 
$$(3a^3b^3)(4ab^2)^2$$

(c) 
$$\left(\frac{3x^{3/2}y^3}{x^2y^{-1/2}}\right)^{-2}$$

3. Expand and simplify.

(a) 
$$3(x+6) + 4(2x-5)$$
 (b)  $(x+3)(4x-5)$ 

(b) 
$$(x + 3)(4x - 5)$$

(c) 
$$(\sqrt{a} + \sqrt{b})(\sqrt{a} - \sqrt{b})$$
 (d)  $(2x + 3)^2$ 

(d) 
$$(2x + 3)^2$$

(e) 
$$(x + 2)^3$$

**4.** Factor each expression.

(a) 
$$4x^2 - 25$$

(b) 
$$2x^2 + 5x - 12$$

(a) 
$$4x^2 - 25$$
 (b)  $2x^2 + 5x - 12$   
(c)  $x^3 - 3x^2 - 4x + 12$  (d)  $x^4 + 27x$ 

(d) 
$$x^4 + 27x$$

(e) 
$$3x^{3/2} - 9x^{1/2} + 6x^{-1/2}$$

(f) 
$$x^3y - 4xy$$

**5.** Simplify the rational expression.

(a) 
$$\frac{x^2 + 3x + 2}{x^2 - x - 2}$$

(b) 
$$\frac{2x^2 - x - 1}{x^2 - 9} \cdot \frac{x + 3}{2x + 1}$$

(c) 
$$\frac{x^2}{x^2 - 4} - \frac{x + 1}{x + 2}$$

(d) 
$$\frac{\frac{y}{x} - \frac{x}{y}}{\frac{1}{y} - \frac{1}{x}}$$

**6.** Rationalize the expression and simplify.

(a) 
$$\frac{\sqrt{10}}{\sqrt{5}-2}$$

(b) 
$$\frac{\sqrt{4+h}-2}{h}$$

**7.** Rewrite by completing the square.

(a) 
$$x^2 + x + 1$$

(b) 
$$2x^2 - 12x + 11$$

**8.** Solve the equation. (Find only the real solutions.)

(a) 
$$x + 5 = 14 - \frac{1}{2}x$$

(b) 
$$\frac{2x}{x+1} = \frac{2x-1}{x}$$

(c) 
$$x^2 - x - 12 = 0$$

(d) 
$$2x^2 + 4x + 1 = 0$$

(e) 
$$x^4 - 3x^2 + 2 = 0$$

(f) 
$$3|x-4|=10$$

(g) 
$$2x(4-x)^{-1/2} - 3\sqrt{4-x} = 0$$

9. Solve each inequality. Write your answer using interval notation.

(a) 
$$-4 < 5 - 3x \le 17$$

(b) 
$$x^2 < 2x + 8$$

(c) 
$$x(x-1)(x+2) > 0$$

(d) 
$$|x-4| < 3$$

(e) 
$$\frac{2x-3}{x+1} \le 1$$

**10.** State whether each equation is true or false.

(a) 
$$(p+q)^2 = p^2 + q^2$$

(b) 
$$\sqrt{ab} = \sqrt{a}\sqrt{b}$$

(c) 
$$\sqrt{a^2 + b^2} = a + b$$

$$(d) \quad \frac{1 + TC}{C} = 1 + T$$

(e) 
$$\frac{1}{x-y} = \frac{1}{x} - \frac{1}{y}$$

(f) 
$$\frac{1/x}{a/x - b/x} = \frac{1}{a - b}$$

#### **ANSWERS TO DIAGNOSTIC TEST A: ALGEBRA**

- **1.** (a) 81 (d) 25
- (b) -81
- (c)  $\frac{1}{81}$ (e)  $\frac{9}{4}$  (f)  $\frac{1}{6}$
- **6.** (a)  $5\sqrt{2} + 2\sqrt{10}$
- (b)  $\frac{1}{\sqrt{4+h}+2}$

- **2.** (a)  $6\sqrt{2}$  (b)  $48a^5b^7$  (c)  $\frac{x}{Qv^7}$

- **7.** (a)  $\left(x + \frac{1}{2}\right)^2 + \frac{3}{4}$
- (b)  $2(x-3)^2-7$

- **3.** (a) 11x 2 (b)  $4x^2 + 7x 15$ 
  - - (d)  $4x^2 + 12x + 9$
  - (e)  $x^3 + 6x^2 + 12x + 8$

- **8.** (a) 6

- (g)  $\frac{12}{5}$
- (a) 6 (b) 1 (c) -3, (d)  $-1 \pm \frac{1}{2}\sqrt{2}$  (e)  $\pm 1, \pm \sqrt{2}$  (f)  $\frac{2}{3}, \frac{22}{3}$

- **4.** (a) (2x 5)(2x + 5)

- (a) (2x-5)(2x+5) (b) (2x-3)(x+4) (c) (x-3)(x-2)(x+2) (d)  $x(x+3)(x^2-3x+9)$
- **9.** (a) [-4, 3)
- (b) (-2, 4)

- (e)  $3x^{-1/2}(x-1)(x-2)$
- (f) xy(x-2)(x+2)
- (c)  $(-2,0) \cup (1,\infty)$ (e) (-1, 4]
- (d) (1,7)

**5.** (a)  $\frac{x+2}{x-2}$ 

(b)  $\frac{x-1}{x-3}$ 

- **10.** (a) False
- (b) True
- (c) False

(c)  $\frac{1}{r-2}$ 

(d) -(x + y)

- (d) False
- (e) False
- (f) True

If you had difficulty with these problems, you may wish to consult the Review of Algebra on the website www.stewartcalculus.com.

### **Diagnostic Test: Analytic Geometry**

- 1. Find an equation for the line that passes through the point (2, -5) and
  - (a) has slope -3
  - (b) is parallel to the x-axis
  - (c) is parallel to the y-axis
  - (d) is parallel to the line 2x 4y = 3
- **2.** Find an equation for the circle that has center (-1, 4) and passes through the point (3, -2).
- **3.** Find the center and radius of the circle with equation  $x^2 + y^2 6x + 10y + 9 = 0$ .
- **4.** Let A(-7, 4) and B(5, -12) be points in the plane.
  - (a) Find the slope of the line that contains A and B.
  - (b) Find an equation of the line that passes through A and B. What are the intercepts?
  - (c) Find the midpoint of the segment AB.
  - (d) Find the length of the segment AB.
  - (e) Find an equation of the perpendicular bisector of AB.
  - (f) Find an equation of the circle for which AB is a diameter.
- **5.** Sketch the region in the xy-plane defined by the equation or inequalities.

(a) 
$$-1 \le y \le 3$$

(b) 
$$|x| < 4$$
 and  $|y| < 2$ 

(c) 
$$y < 1 - \frac{1}{2}x$$

(d) 
$$y \ge x^2 - 1$$

(e) 
$$x^2 + y^2 < 4$$

(f) 
$$9x^2 + 16y^2 = 144$$


#### ANSWERS TO DIAGNOSTIC TEST B: ANALYTIC GEOMETRY

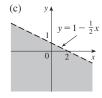
- **1.** (a) y = -3x + 1 (b) y = -5

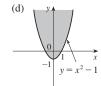
- (c) x = 2
- (d)  $y = \frac{1}{2}x 6$
- **2.**  $(x + 1)^2 + (y 4)^2 = 52$
- **3.** Center (3, -5), radius 5
- **4.** (a)  $-\frac{4}{3}$ 
  - (b) 4x + 3y + 16 = 0; x-intercept -4, y-intercept  $-\frac{16}{3}$
  - (c) (-1, -4)
  - (d) 20
  - (e) 3x 4y = 13
  - (f)  $(x + 1)^2 + (y + 4)^2 = 100$

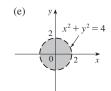
5.

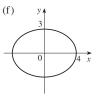






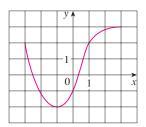






If you had difficulty with these problems, you may wish to consult the review of analytic geometry in Appendixes B and C.

### **Diagnostic Test: Functions**



#### **FIGURE FOR PROBLEM 1**

- **1.** The graph of a function f is given at the left.
  - (a) State the value of f(-1).
  - (b) Estimate the value of f(2).
  - (c) For what values of x is f(x) = 2?
  - (d) Estimate the values of x such that f(x) = 0.
  - (e) State the domain and range of f.
- **2.** If  $f(x) = x^3$ , evaluate the difference quotient  $\frac{f(2+h) f(2)}{h}$  and simplify your answer.
- 3. Find the domain of the function.

(a) 
$$f(x) = \frac{2x+1}{x^2+x-2}$$

(b) 
$$g(x) = \frac{\sqrt[3]{x}}{x^2 + 1}$$

(a) 
$$f(x) = \frac{2x+1}{x^2+x-2}$$
 (b)  $g(x) = \frac{\sqrt[3]{x}}{x^2+1}$  (c)  $h(x) = \sqrt{4-x} + \sqrt{x^2-1}$ 

**4.** How are graphs of the functions obtained from the graph of f?

(a) 
$$y = -f(x)$$

(b) 
$$y = 2f(x) - 1$$

(c) 
$$y = f(x - 3) + 2$$

5. Without using a calculator, make a rough sketch of the graph.

(a) 
$$y = x^3$$

(b) 
$$y = (x + 1)^3$$

(c) 
$$y = (x - 2)^3 + 3$$

(d) 
$$y = 4 - x^2$$
 (e)  $y = \sqrt{x}$   
(g)  $y = -2^x$  (h)  $y = 1 + x^{-1}$ 

(e) 
$$y = \sqrt{x}$$

(f) 
$$y = 2\sqrt{x}$$

(g) 
$$y = -2^x$$

(h) 
$$y = 1 + x^{-}$$

**6.** Let 
$$f(x) = \begin{cases} 1 - x^2 & \text{if } x \le 0\\ 2x + 1 & \text{if } x > 0 \end{cases}$$

- (a) Evaluate f(-2) and f(1).
- (b) Sketch the graph of f.
- 7. If  $f(x) = x^2 + 2x 1$  and g(x) = 2x 3, find each of the following functions.

(a) 
$$f \circ g$$

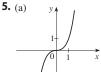
(b) 
$$q \circ f$$

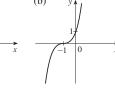
(c) 
$$g \circ g \circ g$$

#### ANSWERS TO DIAGNOSTIC TEST C: FUNCTIONS

**1.** (a) -2

- (b) 2.8
- (c) -3, 1
- (d) -2.5, 0.3
- (e) [-3, 3], [-2, 3]
- **2.**  $12 + 6h + h^2$
- **3.** (a)  $(-\infty, -2) \cup (-2, 1) \cup (1, \infty)$ 
  - (b)  $(-\infty, \infty)$
  - (c)  $(-\infty, -1] \cup [1, 4]$
- **4.** (a) Reflect about the *x*-axis
  - (b) Stretch vertically by a factor of 2, then shift 1 unit
  - (c) Shift 3 units to the right and 2 units upward

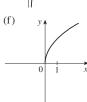


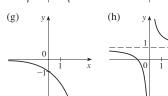




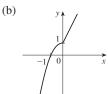








**6.** (a) 
$$-3$$
, 3



**7.** (a) 
$$(f \circ g)(x) = 4x^2 - 8x + 2$$

(b) 
$$(g \circ f)(x) = 2x^2 + 4x - 5$$

(c) 
$$(g \circ g \circ g)(x) = 8x - 21$$

If you had difficulty with these problems, you should look at sections 1.1–1.3 of this book.

### Diagnostic Test: Trigonometry

1. Convert from degrees to radians.

(a) 
$$300^{\circ}$$

(b) 
$$-18^{\circ}$$

2. Convert from radians to degrees.

(a) 
$$5\pi/6$$

**3.** Find the length of an arc of a circle with radius 12 cm if the arc subtends a central angle of 30°.

**4.** Find the exact values.

(a) 
$$tan(\pi/3)$$

(b) 
$$\sin(7\pi/6)$$

(c) 
$$\sec(5\pi/3)$$

**5.** Express the lengths a and b in the figure in terms of  $\theta$ .

**6.** If  $\sin x = \frac{1}{3}$  and  $\sec y = \frac{5}{4}$ , where x and y lie between 0 and  $\pi/2$ , evaluate  $\sin(x + y)$ .

**7.** Prove the identities.

(a) 
$$\tan \theta \sin \theta + \cos \theta = \sec \theta$$

$$(b) \frac{2 \tan x}{1 + \tan^2 x} = \sin 2x$$

**8.** Find all values of x such that  $\sin 2x = \sin x$  and  $0 \le x \le 2\pi$ .

**9.** Sketch the graph of the function  $y = 1 + \sin 2x$  without using a calculator.

#### ANSWERS TO DIAGNOSTIC TEST D: TRIGONOMETRY

**1.** (a) 
$$5\pi/3$$

FIGURE FOR PROBLEM 5

(b) 
$$-\pi/10$$

(b) 
$$360^{\circ}/\pi \approx 114.6^{\circ}$$

**3.** 
$$2\pi \text{ cm}$$

**4.** (a) 
$$\sqrt{3}$$

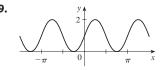
(b) 
$$-\frac{1}{2}$$

**5.** (a) 24 
$$\sin \theta$$

(b) 
$$24 \cos \theta$$

**6.** 
$$\frac{1}{15}(4+6\sqrt{2})$$

**8.** 
$$0, \pi/3, \pi, 5\pi/3, 2\pi$$



If you had difficulty with these problems, you should look at Appendix D of this book.

# A Preview of Calculus



**CALCULUS IS FUNDAMENTALLY DIFFERENT FROM** the mathematics that you have studied previously: calculus is less static and more dynamic. It is concerned with change and motion; it deals with quantities that approach other quantities. For that reason it may be useful to have an overview of the subject before beginning its intensive study. Here we give a glimpse of some of the main ideas of calculus by showing how the concept of a limit arises when we attempt to solve a variety of problems.

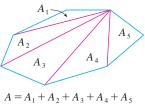




FIGURE 1



**TEC** In the Preview Visual, you can see how areas of inscribed and

the area of a circle.

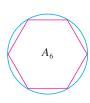
circumscribed polygons approximate

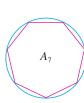
FIGURE 2

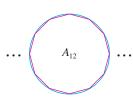




The Area Problem







Let  $A_n$  be the area of the inscribed polygon with n sides. As n increases, it appears that  $A_n$  becomes closer and closer to the area of the circle. We say that the area of the circle is the limit of the areas of the inscribed polygons, and we write

The origins of calculus go back at least 2500 years to the ancient Greeks, who found areas using the "method of exhaustion." They knew how to find the area A of any polygon by dividing it into triangles as in Figure 1 and adding the areas of these triangles. It is a much more difficult problem to find the area of a curved figure. The Greek method of exhaustion was to inscribe polygons in the figure and circumscribe polygons

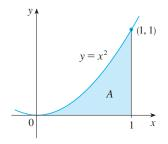
about the figure and then let the number of sides of the polygons increase. Figure 2 illus-

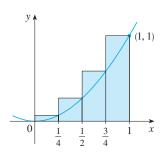
trates this process for the special case of a circle with inscribed regular polygons.

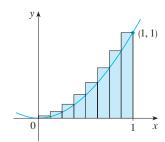
$$A=\lim_{n\to\infty}A_n$$

The Greeks themselves did not use limits explicitly. However, by indirect reasoning, Eudoxus (fifth century BC) used exhaustion to prove the familiar formula for the area of a circle:  $A = \pi r^2$ .

We will use a similar idea in Chapter 4 to find areas of regions of the type shown in Figure 3. We will approximate the desired area A by areas of rectangles (as in Figure 4), let the width of the rectangles decrease, and then calculate A as the limit of these sums of areas of rectangles.







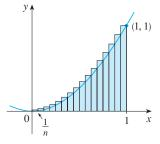
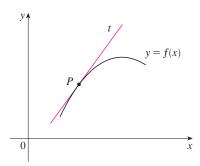


FIGURE 3

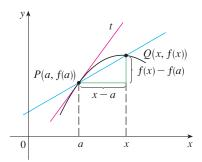
The area problem is the central problem in the branch of calculus called *integral cal*culus. The techniques that we will develop in Chapter 4 for finding areas will also enable us to compute the volume of a solid, the length of a curve, the force of water against a dam, the mass and center of gravity of a rod, and the work done in pumping water out of a tank.

### The Tangent Problem

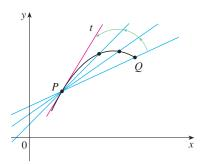
Consider the problem of trying to find an equation of the tangent line t to a curve with equation y = f(x) at a given point P. (We will give a precise definition of a tangent line in



**FIGURE 5** The tangent line at *P* 



**FIGURE 6** The secant line at *PQ* 



**FIGURE 7**Secant lines approaching the tangent line

Chapter 1. For now you can think of it as a line that touches the curve at P as in Figure 5.) Since we know that the point P lies on the tangent line, we can find the equation of t if we know its slope m. The problem is that we need two points to compute the slope and we know only one point, P, on t. To get around the problem we first find an approximation to m by taking a nearby point Q on the curve and computing the slope  $m_{PQ}$  of the secant line PQ. From Figure 6 we see that

$$m_{PQ} = \frac{f(x) - f(a)}{x - a}$$

Now imagine that Q moves along the curve toward P as in Figure 7. You can see that the secant line rotates and approaches the tangent line as its limiting position. This means that the slope  $m_{PQ}$  of the secant line becomes closer and closer to the slope m of the tangent line. We write

$$m=\lim_{Q\to P}\,m_{PQ}$$

and we say that m is the limit of  $m_{PQ}$  as Q approaches P along the curve. Because x approaches a as Q approaches P, we could also use Equation 1 to write

$$m = \lim_{x \to a} \frac{f(x) - f(a)}{x - a}$$

Specific examples of this procedure will be given in Chapter 1.

The tangent problem has given rise to the branch of calculus called *differential calculus*, which was not invented until more than 2000 years after integral calculus. The main ideas behind differential calculus are due to the French mathematician Pierre Fermat (1601–1665) and were developed by the English mathematicians John Wallis (1616–1703), Isaac Barrow (1630–1677), and Isaac Newton (1642–1727) and the German mathematician Gottfried Leibniz (1646–1716).

The two branches of calculus and their chief problems, the area problem and the tangent problem, appear to be very different, but it turns out that there is a very close connection between them. The tangent problem and the area problem are inverse problems in a sense that will be described in Chapter 4.

### Velocity

When we look at the speedometer of a car and read that the car is traveling at 48 mi/h, what does that information indicate to us? We know that if the velocity remains constant, then after an hour we will have traveled 48 mi. But if the velocity of the car varies, what does it mean to say that the velocity at a given instant is 48 mi/h?

In order to analyze this question, let's examine the motion of a car that travels along a straight road and assume that we can measure the distance traveled by the car (in feet) at 1-second intervals as in the following chart:

t = Time elapsed (s)	0	1	2	3	4	5
d = Distance (ft)	0	2	9	24	42	71

As a first step toward finding the velocity after 2 seconds have elapsed, we find the average velocity during the time interval  $2 \le t \le 4$ :

average velocity = 
$$\frac{\text{change in position}}{\text{time elapsed}}$$
  
=  $\frac{42 - 9}{4 - 2}$   
= 16.5 ft/s

Similarly, the average velocity in the time interval  $2 \le t \le 3$  is

average velocity = 
$$\frac{24-9}{3-2}$$
 = 15 ft/s

We have the feeling that the velocity at the instant t = 2 can't be much different from the average velocity during a short time interval starting at t = 2. So let's imagine that the distance traveled has been measured at 0.1-second time intervals as in the following chart:

t	2.0	2.1	2.2	2.3	2.4	2.5
d	9.00	10.02	11.16	12.45	13.96	15.80

Then we can compute, for instance, the average velocity over the time interval [2, 2.5]:

average velocity = 
$$\frac{15.80 - 9.00}{2.5 - 2}$$
 = 13.6 ft/s

The results of such calculations are shown in the following chart:

Time interval	[2, 3]	[2, 2.5]	[2, 2.4]	[2, 2.3]	[2, 2.2]	[2, 2.1]
Average velocity (ft/s)	15.0	13.6	12.4	11.5	10.8	10.2

The average velocities over successively smaller intervals appear to be getting closer to a number near 10, and so we expect that the velocity at exactly t=2 is about 10 ft/s. In Chapter 2 we will define the instantaneous velocity of a moving object as the limiting value of the average velocities over smaller and smaller time intervals.

In Figure 8 we show a graphical representation of the motion of the car by plotting the distance traveled as a function of time. If we write d = f(t), then f(t) is the number of feet traveled after t seconds. The average velocity in the time interval [2, t] is

average velocity = 
$$\frac{\text{change in position}}{\text{time elapsed}} = \frac{f(t) - f(2)}{t - 2}$$

which is the same as the slope of the secant line PQ in Figure 8. The velocity v when t=2 is the limiting value of this average velocity as t approaches 2; that is,

$$v = \lim_{t \to 2} \frac{f(t) - f(2)}{t - 2}$$

and we recognize from Equation 2 that this is the same as the slope of the tangent line to the curve at *P*.

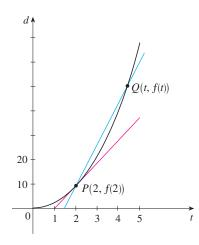


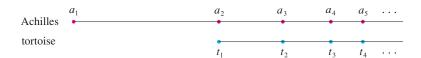
FIGURE 8

5

Thus, when we solve the tangent problem in differential calculus, we are also solving problems concerning velocities. The same techniques also enable us to solve problems involving rates of change in all of the natural and social sciences.

#### The Limit of a Sequence

In the fifth century BC the Greek philosopher Zeno of Elea posed four problems, now known as Zeno's paradoxes, that were intended to challenge some of the ideas concerning space and time that were held in his day. Zeno's second paradox concerns a race between the Greek hero Achilles and a tortoise that has been given a head start. Zeno argued, as follows, that Achilles could never pass the tortoise: Suppose that Achilles starts at position  $a_1$  and the tortoise starts at position  $t_1$ . (See Figure 9.) When Achilles reaches the point  $a_2 = t_1$ , the tortoise is farther ahead at position  $t_2$ . When Achilles reaches  $a_3 = t_2$ , the tortoise is at  $t_3$ . This process continues indefinitely and so it appears that the tortoise will always be ahead! But this defies common sense.



#### FIGURE 9

One way of explaining this paradox is with the idea of a *sequence*. The successive positions of Achilles  $(a_1, a_2, a_3, ...)$  or the successive positions of the tortoise  $(t_1, t_2, t_3, ...)$  form what is known as a sequence.

In general, a sequence  $\{a_n\}$  is a set of numbers written in a definite order. For instance, the sequence

$$\left\{1, \frac{1}{2}, \frac{1}{3}, \frac{1}{4}, \frac{1}{5}, \ldots\right\}$$

can be described by giving the following formula for the *n*th term:

$$a_n = \frac{1}{n}$$

We can visualize this sequence by plotting its terms on a number line as in Figure 10(a) or by drawing its graph as in Figure 10(b). Observe from either picture that the terms of the sequence  $a_n = 1/n$  are becoming closer and closer to 0 as n increases. In fact, we can find terms as small as we please by making n large enough. We say that the limit of the sequence is 0, and we indicate this by writing

$$\lim_{n\to\infty}\frac{1}{n}=0$$

In general, the notation

$$\lim_{n\to\infty}a_n=L$$

is used if the terms  $a_n$  approach the number L as n becomes large. This means that the numbers  $a_n$  can be made as close as we like to the number L by taking n sufficiently large.

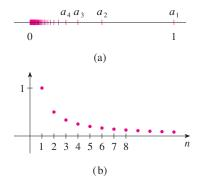


FIGURE 10

The concept of the limit of a sequence occurs whenever we use the decimal representation of a real number. For instance, if

$$a_1 = 3.1$$
 $a_2 = 3.14$ 
 $a_3 = 3.141$ 
 $a_4 = 3.1415$ 
 $a_5 = 3.14159$ 
 $a_6 = 3.141592$ 
 $a_7 = 3.1415926$ 
 $\vdots$ 

then

The terms in this sequence are rational approximations to  $\pi$ .

Let's return to Zeno's paradox. The successive positions of Achilles and the tortoise form sequences  $\{a_n\}$  and  $\{t_n\}$ , where  $a_n < t_n$  for all n. It can be shown that both sequences have the same limit:

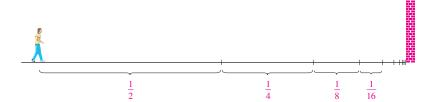
 $\lim a_n = \pi$ 

$$\lim_{n\to\infty}a_n=p=\lim_{n\to\infty}t_n$$

It is precisely at this point *p* that Achilles overtakes the tortoise.

#### The Sum of a Series

Another of Zeno's paradoxes, as passed on to us by Aristotle, is the following: "A man standing in a room cannot walk to the wall. In order to do so, he would first have to go half the distance, then half the remaining distance, and then again half of what still remains. This process can always be continued and can never be ended." (See Figure 11.)



#### FIGURE 11

Of course, we know that the man can actually reach the wall, so this suggests that perhaps the total distance can be expressed as the sum of infinitely many smaller distances as follows:

$$1 = \frac{1}{2} + \frac{1}{4} + \frac{1}{8} + \frac{1}{16} + \dots + \frac{1}{2^n} + \dots$$

Zeno was arguing that it doesn't make sense to add infinitely many numbers together. But there are other situations in which we implicitly use infinite sums. For instance, in decimal notation, the symbol  $0.\overline{3} = 0.3333...$  means

$$\frac{3}{10} + \frac{3}{100} + \frac{3}{1000} + \frac{3}{10,000} + \cdots$$

and so, in some sense, it must be true that

$$\frac{3}{10} + \frac{3}{100} + \frac{3}{1000} + \frac{3}{10,000} + \dots = \frac{1}{3}$$

More generally, if  $d_n$  denotes the *n*th digit in the decimal representation of a number, then

$$0.d_1d_2d_3d_4\ldots = \frac{d_1}{10} + \frac{d_2}{10^2} + \frac{d_3}{10^3} + \cdots + \frac{d_n}{10^n} + \cdots$$

Therefore some infinite sums, or infinite series as they are called, have a meaning. But we must define carefully what the sum of an infinite series is.

Returning to the series in Equation 3, we denote by  $s_n$  the sum of the first n terms of the series. Thus

$$s_{1} = \frac{1}{2} = 0.5$$

$$s_{2} = \frac{1}{2} + \frac{1}{4} = 0.75$$

$$s_{3} = \frac{1}{2} + \frac{1}{4} + \frac{1}{8} = 0.875$$

$$s_{4} = \frac{1}{2} + \frac{1}{4} + \frac{1}{8} + \frac{1}{16} = 0.9375$$

$$s_{5} = \frac{1}{2} + \frac{1}{4} + \frac{1}{8} + \frac{1}{16} + \frac{1}{32} = 0.96875$$

$$s_{6} = \frac{1}{2} + \frac{1}{4} + \frac{1}{8} + \frac{1}{16} + \frac{1}{32} + \frac{1}{64} = 0.984375$$

$$s_{7} = \frac{1}{2} + \frac{1}{4} + \frac{1}{8} + \frac{1}{16} + \frac{1}{32} + \frac{1}{64} + \frac{1}{128} = 0.9921875$$

$$\vdots$$

$$s_{10} = \frac{1}{2} + \frac{1}{4} + \cdots + \frac{1}{1024} \approx 0.999902344$$

$$\vdots$$

$$s_{16} = \frac{1}{2} + \frac{1}{4} + \cdots + \frac{1}{2^{16}} \approx 0.999998474$$

Observe that as we add more and more terms, the partial sums become closer and closer to 1. In fact, it can be shown that by taking n large enough (that is, by adding sufficiently many terms of the series), we can make the partial sum  $s_n$  as close as we please to the number 1. It therefore seems reasonable to say that the sum of the infinite series is 1 and to write

$$\frac{1}{2} + \frac{1}{4} + \frac{1}{8} + \dots + \frac{1}{2^n} + \dots = 1$$

In other words, the reason the sum of the series is 1 is that

$$\lim_{n \to \infty} s_n = 1$$

In Chapter 11 we will discuss these ideas further. We will then use Newton's idea of combining infinite series with differential and integral calculus.

#### Summary

We have seen that the concept of a limit arises in trying to find the area of a region, the slope of a tangent to a curve, the velocity of a car, or the sum of an infinite series. In each case the common theme is the calculation of a quantity as the limit of other, easily calculated quantities. It is this basic idea of a limit that sets calculus apart from other areas of mathematics. In fact, we could define calculus as the part of mathematics that deals with limits.

After Sir Isaac Newton invented his version of calculus, he used it to explain the motion of the planets around the sun. Today calculus is used in calculating the orbits of satellites and spacecraft, in predicting population sizes, in estimating how fast oil prices rise or fall, in forecasting weather, in measuring the cardiac output of the heart, in calculating life insurance premiums, and in a great variety of other areas. We will explore some of these uses of calculus in this book.

In order to convey a sense of the power of the subject, we end this preview with a list of some of the questions that you will be able to answer using calculus:

- **1.** How can we explain the fact, illustrated in Figure 12, that the angle of elevation from an observer up to the highest point in a rainbow is 42°? (See page 213.)
- 2. How can we explain the shapes of cans on supermarket shelves? (See page 270.)
- **3.** Where is the best place to sit in a movie theater? (See page 483.)
- **4.** How can we design a roller coaster for a smooth ride? (See page 144.)
- **5.** How far away from an airport should a pilot start descent? (See page 161.)
- **6.** How can we fit curves together to design shapes to represent letters on a laser printer? (See page 697.)
- **7.** How can we estimate the number of workers that were needed to build the Great Pyramid of Khufu in ancient Egypt? (See page 388.)
- **8.** Where should an infielder position himself to catch a baseball thrown by an outfielder and relay it to home plate? (See page 392.)
- **9.** Does a ball thrown upward take longer to reach its maximum height or to fall back to its original height? (See page 649.)
- **10.** How can we explain the fact that planets and satellites move in elliptical orbits? (See page 916.)
- **11.** How can we distribute water flow among turbines at a hydroelectric station so as to maximize the total energy production? (See page 1020.)
- **12.** If a marble, a squash ball, a steel bar, and a lead pipe roll down a slope, which of them reaches the bottom first? (See page 1092.)

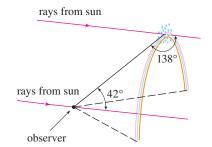


FIGURE 12

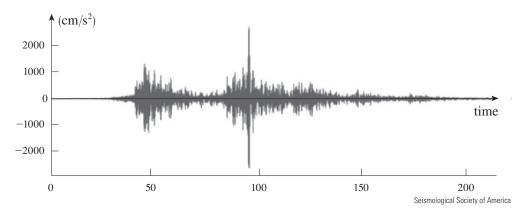
# 1

# **Functions and Limits**



Pictura Collectus/Alamy

Often a graph is the best way to represent a function because it conveys so much information at a glance. Shown is a graph of the vertical ground acceleration created by the 2011 earthquake near Tohoku, Japan. The earthquake had a magnitude of 9.0 on the Richter scale and was so powerful that it moved northern Japan 8 feet closer to North America.



**THE FUNDAMENTAL OBJECTS THAT WE** deal with in calculus are functions. We stress that a function can be represented in different ways: by an equation, in a table, by a graph, or in words. We look at the main types of functions that occur in calculus and describe the process of using these functions as mathematical models of real-world phenomena.

In *A Preview of Calculus* (page 1) we saw how the idea of a limit underlies the various branches of calculus. It is therefore appropriate to begin our study of calculus by investigating limits of functions and their properties.